Agenda

- Welcome & Introduction
- Recap Discussion session
- Income and Employment Presentation
- Income and Employment Roundtable
- Employers and Jobs Presentation
- Employers and Jobs Roundtable
- Vision Statements Introduction
- Public Comment

Possible dates for public engagement

- Dates for holding a virtual public workshop
- March 22
- March 23
- March 29

| | 2020 | | | 2021 | | | | | | 2022 | | | | | | | | | | | | | | | | |
|------------------------------------------------------------|------|---|----|------|----|---|---|---|---|------|---|---|---|---|----|----|----|---|---|---|---|---|---|---|---|---|
| | 8 | 9 | 10 | 11 | 12 | 1 | 2 | 3 | 4 | 5 | 6 | 7 | 8 | 9 | 10 | 11 | 12 | 1 | 2 | 3 | 4 | 5 | 6 | 7 | 8 | 9 |
| Background Data | Х | Х | Х | Х | Х | Х | Х | Х | Х | | | | | | | | | | | | | | | | | |
| Visioning | | Х | | | | х | х | | Х | | | Х | | | | | | | | | | | | | | |
| Public Workshops Part 1 | | | | | | | | Х | | | | | | | | | | | | | | | | | | |
| Public Input Online Survey | | | | | | | | | Х | X | Х | | | | | | | | | | | | | | | |
| Analysis and Development of Recommendations and Strategies | | | | | | | | | | X | X | X | X | X | X | X | | | | | | | | | | |
| Drafting and Revising Plan Document | | | | | | | | | | | | | | Х | X | X | Х | х | X | X | X | Х | | | | |
| Public Workshops Part 2 | | | | | | | | | | | | | | | | | | | | Х | | | | | | |
| Public Review of Draft Document | | | | | | | | | | | | | | | | | | | | | | | X | X | X | |
| Adoption | | | | | | | | | | | | | | | | | | | | | | | | | | Х |

Steering Committee Meetings

2020 2021

- August
 - Demographics
- September
 - Existing Land Use
 - Preserve, Enhance, Transform
- October
 - ▶ Housing
- November
 - ► Transportation
- December
 - ► Transportation, Infrastructure & Utilities

2021

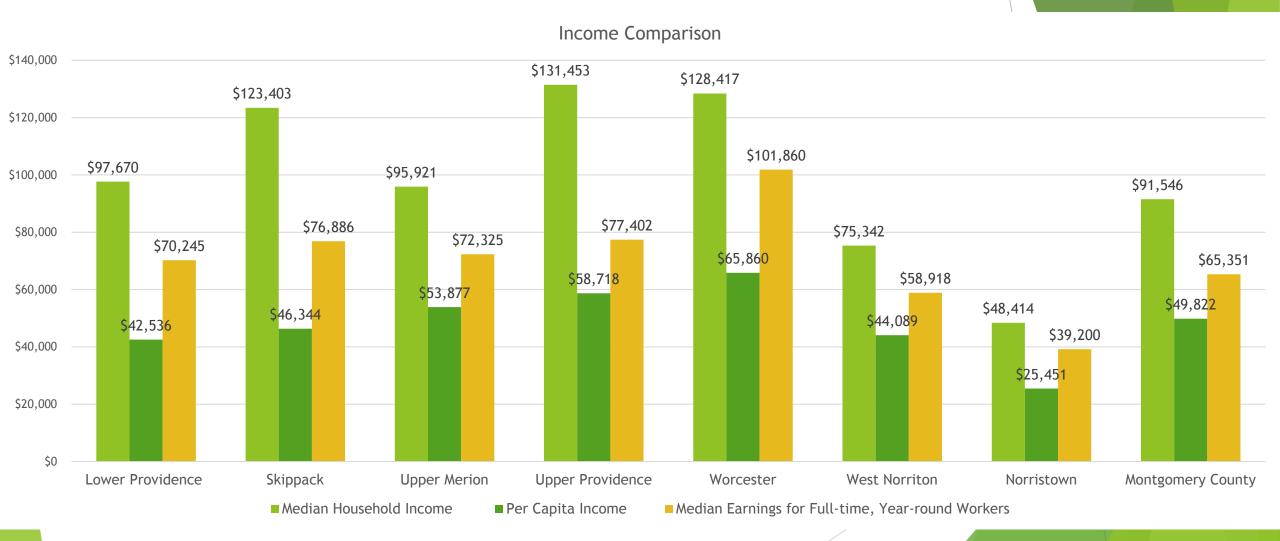
- January
 - Economic Development and Employment
 - Visioning

- February
 - ► Community, History, Culture
 - ► Plan Public Workshop
 - Survey Development
- March
 - Nature and Open Space
 - Public Workshop
- April
 - Debrief Public Workshop
 - Data Loose Ends
 - Visioning
 - [survey available]
- May
 - Analysis and Development of Recommendations

Income & Employment

Residents of Lower Providence

Median Household Income: \$97,670

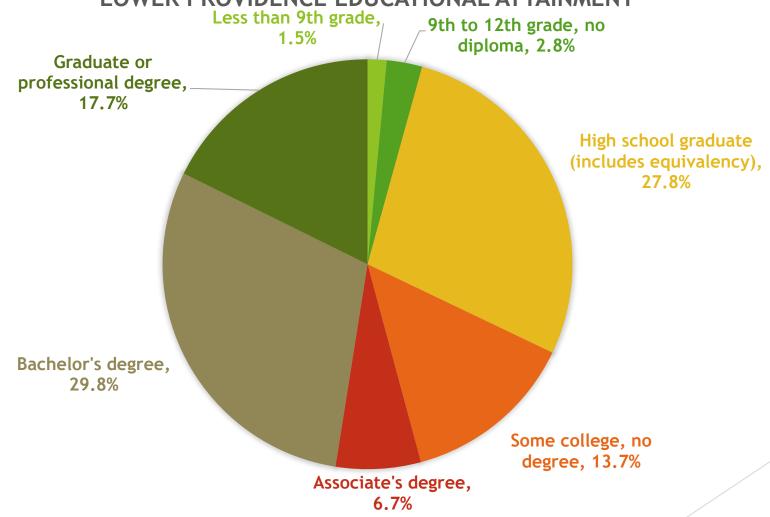


Poverty

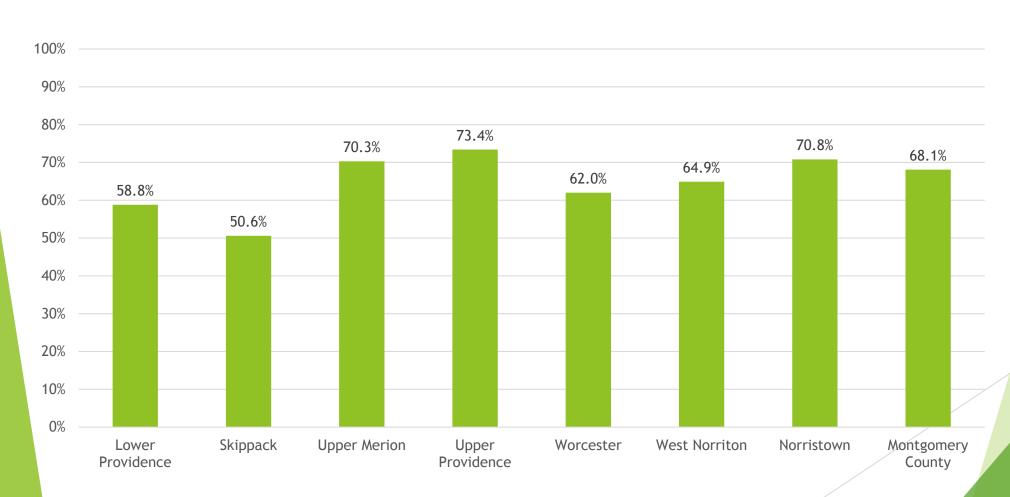
| 2019 ACS 5- Year Estimates | Lower Providence | Skippack | Upper Merion | Upper Providence | Worcester | West Norriton | Norristown | Montgomery County |
|--------------------------------------------------------|---------------------|----------|-----------------|---------------------|-----------|------------------|------------|----------------------|
| Population for whom poverty status is determined | 4.1% | 1.8% | 3.8% | 3.7% | 3.7% | 8.1% | 19.5% | 6.0% |

Education



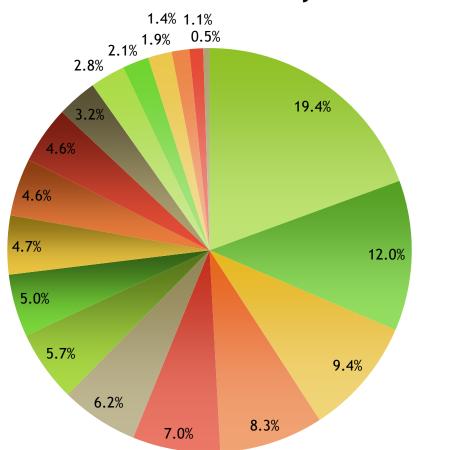


Labor Force Participation Rate (age 16 and over):



Employment by Sector

Workforce by Sector in 2017

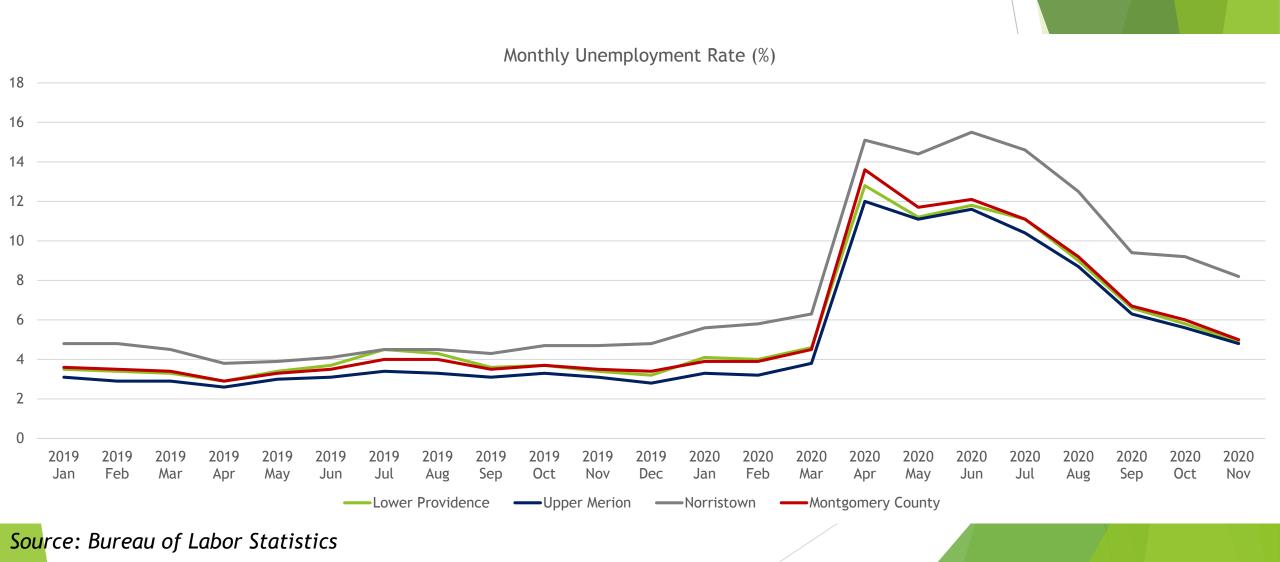


- Health Care
- Professional, Scientific, and Technology
- Retail Trade
- Manufacturing
- Utilities
- Waste Management
- ■Food Service
- Information
- Finance and Insurance
- **■** Construction
- **■** Education
- Other
- Wholesale Trade
- Public Administration
- Arts, Entertainment and Recreation
- Real Estate and Rental
- Management
- Transportation and Warehousing

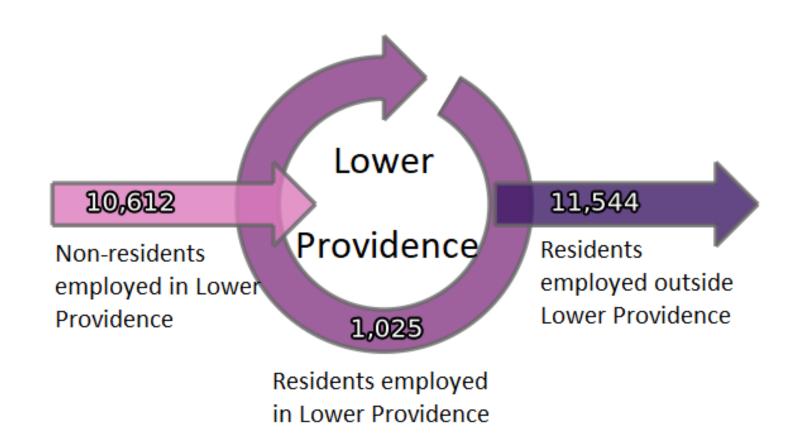
Unemployment: Pre-2020

| 2019 ACS 5-Year Estimates | Lower Providence | Skippack | Upper Merion | Upper Providence | Worcester | West Norriton | Norristown | Montgomery County |
|---------------------------------------------|---------------------|----------|-----------------|---------------------|-----------|------------------|------------|-------------------|
| Unemployment rate (%) age 16 and over | 4.5% | 3.7% | 3.8% | 3.0% | 5.00% | 4.5% | 7.7% | 3.5% |

Unemployment: COVID-19 Effects



Inflow-Outflow



Employers & Jobs

Located in Lower Providence Township

Business Organizations and Planning

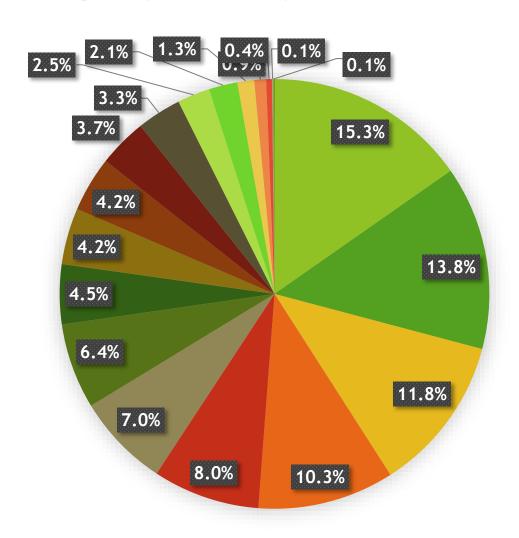
- Lower Providence Business Association
- Perkiomen Valley Chamber of Commerce
- Valley Forge Tourism & Convention Board
- Business Development Committee of Lower Providence
- Montgomery County Commerce Department

Employers: 797 total businesses Employees: 13,481 total

| RANK | EMPLOYER | EMPLOYEES |
|---------|-------------------------------|-----------|
| 1 | PJM Interconnection LLC | 702 |
| 2 | Montgomery County | 613 |
| 3 | Optum 360 Services Inc. | 562 |
| 4 | Methacton School District | 368 |
| 5 | Eagleville Hospital | 344 |
| 6 | Meadows Management Inc. | 325 |
| 7 | Streamlight Inc. | 319 |
| 8 (tie) | Dell Retirement Services Inc. | 316 |
| 8 (tie) | MRO Corporation | 316 |
| 10 | Giant Food Stores LLC | 263 |

Source: Berkheimer Tax Innovations, ESRI

Employees by Sector: 10,130 total

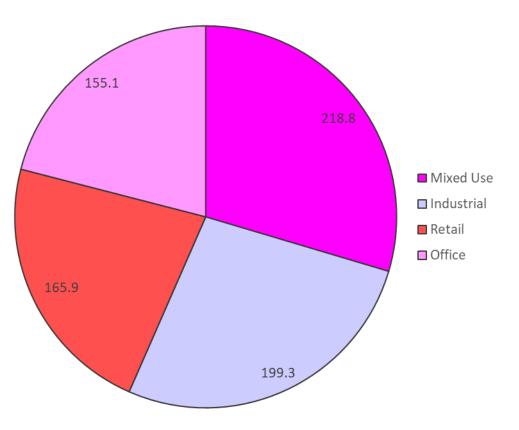


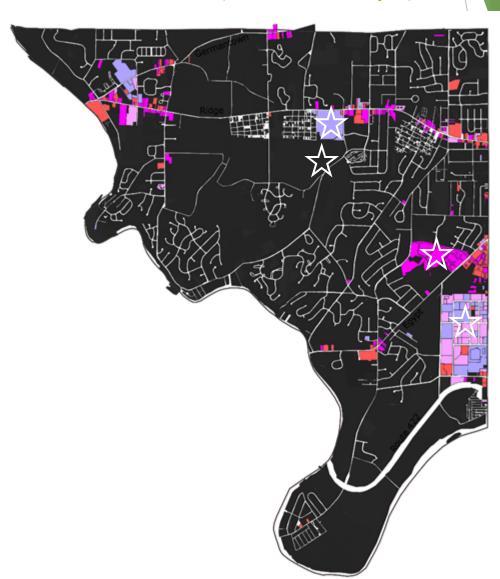
- All Professional, Scientific & Tech Services
- Health Care & Social Assistance
- Manufacturing
- All Retail Trade
- **■** Utilities
- All Accommodation & Food Services
- Public Administration
- Educational Services
- Wholesale Trade
- All Other Services
- **■** Construction

Source: ESRI

Commercial Land Use - 739.2 acres (7.5% of twp.)

Commercial and Industrial Acreage





Lower Providence Township



Mobile Home Park Single Family Detached Country Residence

Mixed Use Retail Office

> Industrial Institutional

> > Utilities

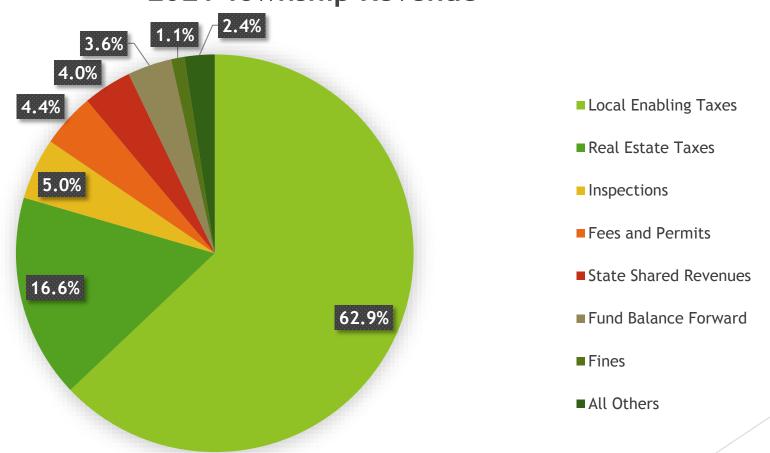
Undeveloped

Public Open Space

Private Open Space Agriculture

Township Revenue: \$11,096,463

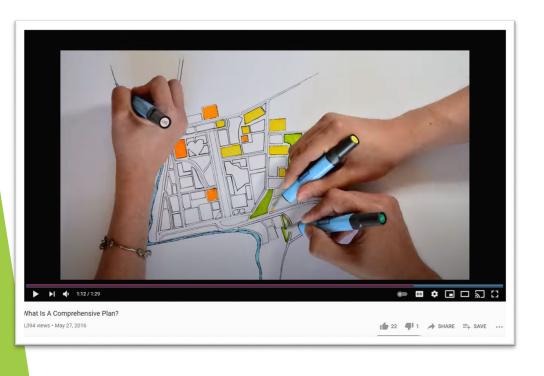




Source: Lower Providence Township Adopted Budget

Vision Statement

What a Vision Statement Does



- A vision statement provides direction for the comprehensive plan's recommendations
- A vision statement describes a community's values, goals, and aspirations

PET Visioning

sidewalks



| PET/Visioning Response Topics | Mentions |
|-----------------------------------|----------|
| Biking and walking connections | 22 |
| Commercial activity/opportunity | 18 |
| Downtown/town center area | 13 |
| Parks/new parks/OS/waterways | 13 |
| Property values/housing stability | 10 |
| Diversity and inclusion/welcoming | 10 |
| Social connections | 9 |
| Low traffic/access | 8 |
| Sustainability/resilience | 7 |
| Public events | 7 |
| Township identity | 6 |
| Public health and safety | 6 |
| Young families | 5 |
| Public art and music | 2 |

Vision Statements

Vision Statement

- 1. Summarize current conditions
- 2. Identify community values
- 3. Describe future goals

Topic #1 Vision

- •Future Vision and Goals
- Recommendations

Topic #2 Vision

- •Future Vision and Goals
- Recommendations

Topic #3 Vision...

- Future Vision and Goals
- Recommendations

- ➤ To create a comprehensive vision for Lower Providence 2040, we will start by drafting an overall vision statement for the plan.
- The statement will be a short paragraph
- Visions for each topic area of the plan will support the overall vision statement
- Each topic area will have recommendations to carry out that vision

Next Steps...

- MCPC: Submission of background materials on upcoming topics
 - Draft of public survey
 - ► February 17: Community, History, and Culture
 - ► March 17: Nature and Open Space
- Steering Committee:
 - ▶ February 3: Develop your vision statement for *Lower Providence 2040*